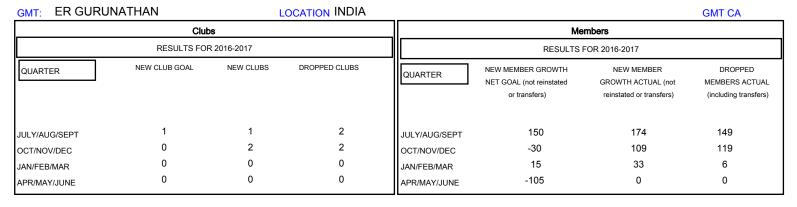


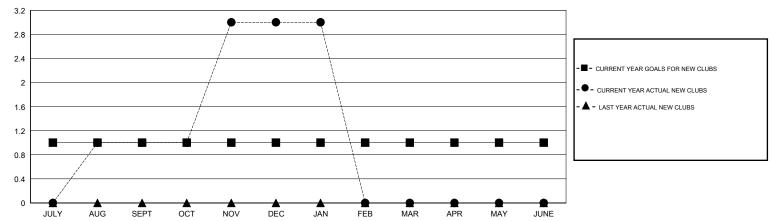
## MONTHLY MEMBERSHIP PROGRESS REPORT

District 320 E

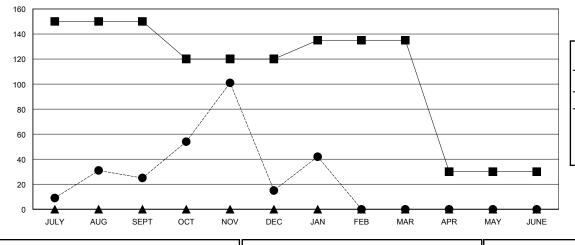
Results as of: 1/31/2017



## GOALS AND ACTUAL NEW CLUBS CUMULATIVE



## GOALS AND ACTUAL MEMBERS CUMULATIVE



NEW MEMBER GROWTH NET GOAL
- NEW MEMBER GROWTH ACTUAL
▲ - LAST YEAR MEMBERSHIP ACTUAL

DROPPED CLUBS: 4	
DROPPED MEMBERS	
DECEASED	3
CLUB CANCELLED	30
OTHER	241
TOTAL	274

30 CLUBS OF 60 ADDED 1 OR MORE NEW MEMBERS	GENDER DISTRIBUTION		
	MALE FEMALE	1,751 (71.21%) 708 (28.79%)	
CLICK HERE FOR CUMULATIVE MEMBERSHIP DATA	TOTAL FAMILY UNIT	MEMBERS	1,566
	FAMILY MEMBERS P	AYING HALF	929

DUES